

Vít PÁSZTO

21.3.2023

KNOWLEDGE FOR THE FUTURE 🍫 WWW.MVSO.CZ

- Set of technologies allowing transfer and exchange of information among computers
- Allows users to communicate (following some rules) in order to share and exchange data (resources/information)
- History goes back to the second half of 20th century (US Air Force WAN for semi-automatic ground envi (radar))
- Internet (WWW), storage services, printers/faxes (peripherial devices), email, instant communication (messengers, VoIP and others)

• History goes back to the second half of 20th century (US Air Force WAN for semi-automatic ground envi (radar))





KNOWLEDGE FOR THE FUTURE 🍫 WWW.MVSO.CZ

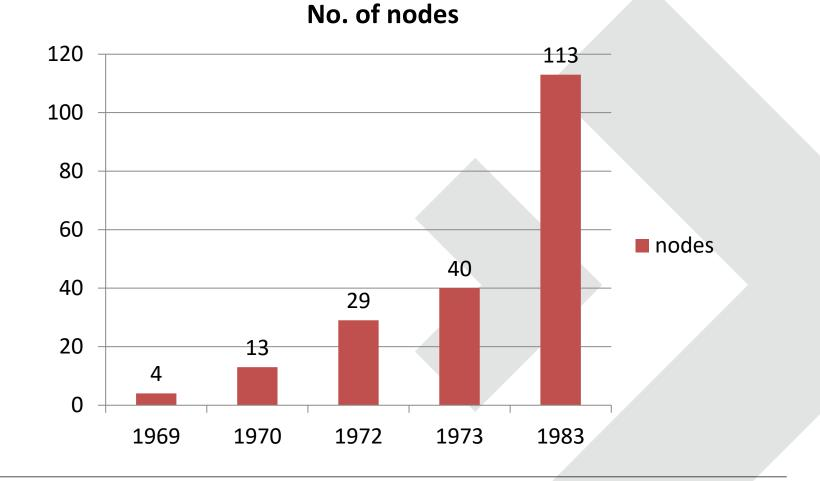
ARPANET

- The first "modern" computer network (1969)
- U.S. Ministry of Defence (ARPA) Larry Roberts
- Testing network for packet switching
- No central unit because of destruction of any part
- Four initial members:

UCLA, SCRI (Stanford Central Research Institute), UCSB
 (University of California Santa Barbara), University of Utah

- First packet sent on 29th Oct 1969
- Network Control Protocol (NCP)

ARPANET

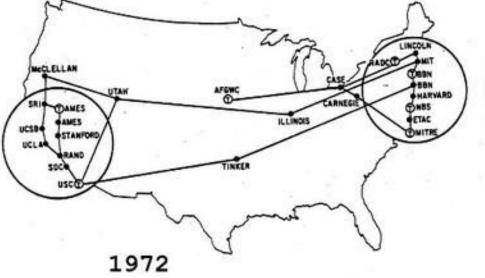


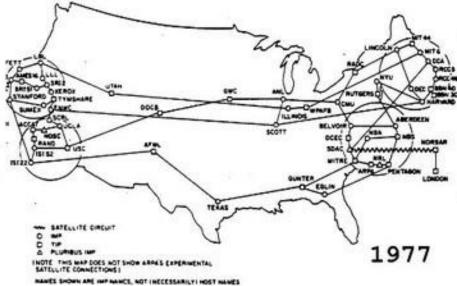
KNOWLEDGE FOR THE FUTURE 🍫 WWW.mvso.cz

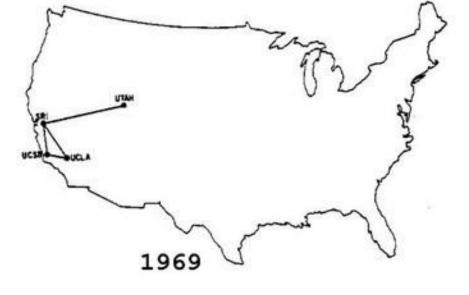
ARPANET

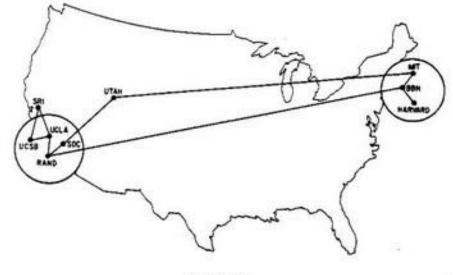
- 1973 Europe joined the network
 - Norway and UK ("emails")
 - 1976 Queen Elizabeth used the network
- 1983 Separation of ARPANET \rightarrow MILNET \rightarrow 68 nodes lost from ARPANET
- 1983 NCP replaced by TCP/IP
- Establishments of LANs (NSFNET) → ARPANET as backbone network
- Disconnected in 1990

KNOWLEDGE FOR THE FUTURE 🍫 WWW.MVSO.CZ





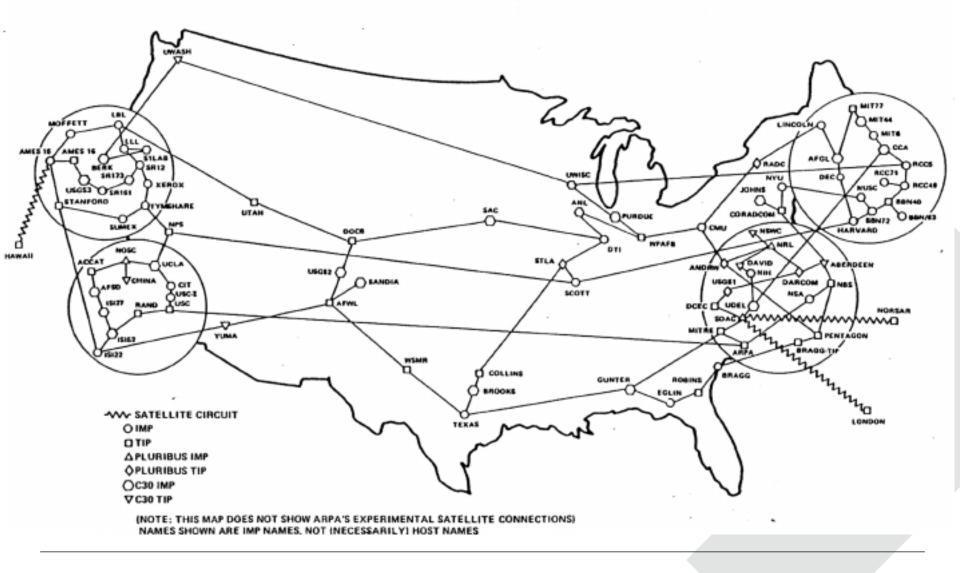




1970

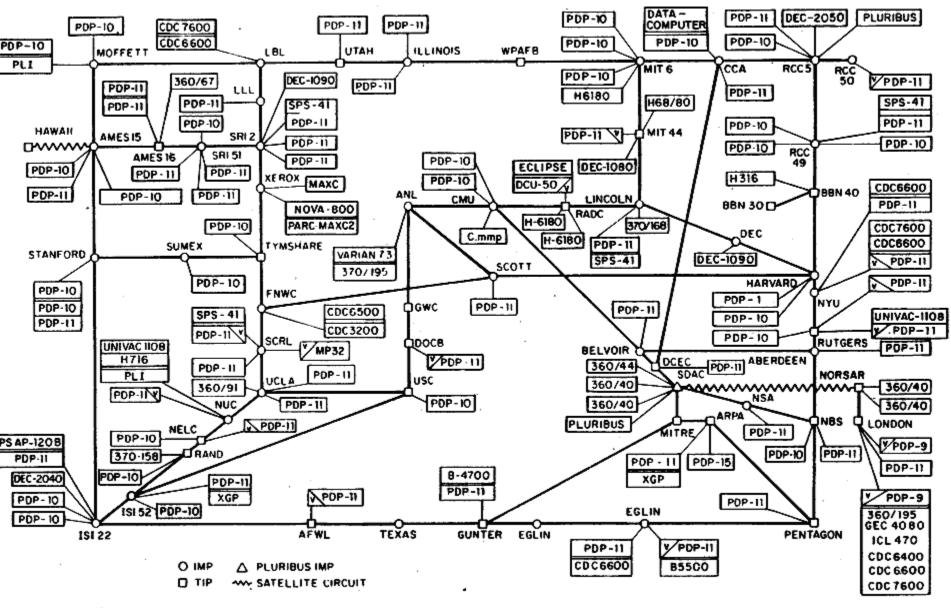
MVŠO 🔌 MORAVSKÁ VYSOKÁ ŠKOLA OLOMOUC

ARPANET GEOGRAPHIC MAP, JANUARY 1982



KNOWLEDGE FOR THE FUTURE 🔖 WWW.mvso.cz

ARPANET LOGICAL MAP, MARCH 1977



(PLEASE NOTE THAT WHILE THIS MAP SHOWS THE HOST POPULATION OF THE NETWORK ACCORDING TO THE BEST INFORMATION OBTAINABLE, NO CLAIM CAN BE MADE FOR (TS ACCURACY)

NAMES SHOWN ARE IMP NAMES, NOT (NECESSARILY) HOST NAMES

- Computers
 - Multi-users with limited communication
- Computer network
 - Computers are connected and cooperating
 - They keep their identity
- Distributed operating system
 - Cluster of computers, which is compact unit
 - Inner structure is transparent to the user

- Sharing resources
 - Data sets and files (programs, data)
 - Technical resources (peripheries, capacities)
- Communication
 - Between users email, messaging, social networks
 - Between programs distributed apps

- Higher reliability
 - Back-ups
 - Redundant infrastructures
- Costs savings
 - Network of rather small computers is cheaper then one super-computer
 - Nowadays we have computer clusters and grids

Computer Networks - classification

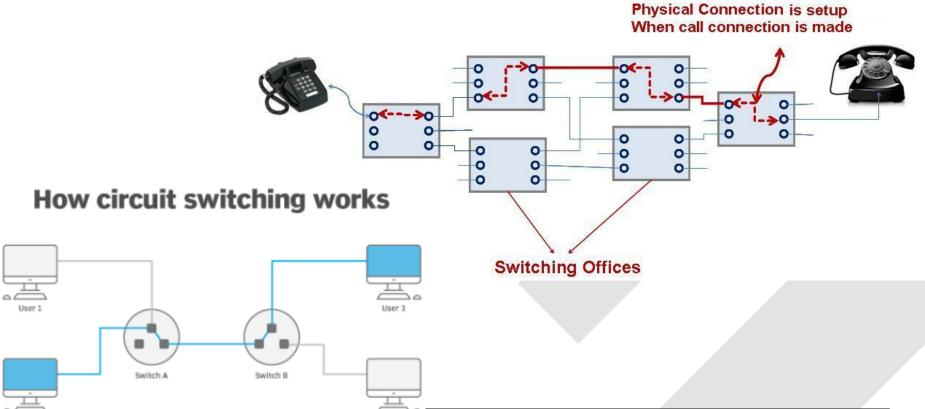
- Switching
- Node connection
- Signal type
- Geographical scale
- Property/ownership



- Circuit switched network
 - Oldest technology (telegraphy, telephony, ISDN)
 - Connection established for two nodes
 - Communication channel open as long as the "call" lasts (bit stream)
 - Connection via operator's exchange/switchboard
 - The link remains reserved even if no communication
 - Virtual circuit switched network

- Circuit switched network
 - -cons & pros:
 - reduced communication speed, comm. between 2 nodes, set up
 - + "low" acquisition, running costs, reliability (fast, errorless)

Circuit switched network



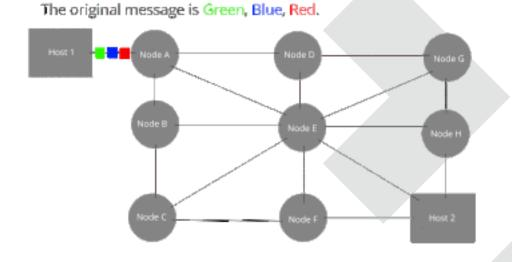
KNOWLEDGE FOR THE FUTURE 🍌 WWW.MVSO.CZ

User 4

- Packet network
 - Most of data is transmitted in packets
 - Packet is formatted unit of data (~10B to kB long)
 - Packet = control information and data (payload)
 - Topology and active network nodes (routers, switches, usually FIFO)
 - Basis for the Internet communication
 - Used in mobile-phone comm. (GSM vs. GPRS/XG)

• Packet network

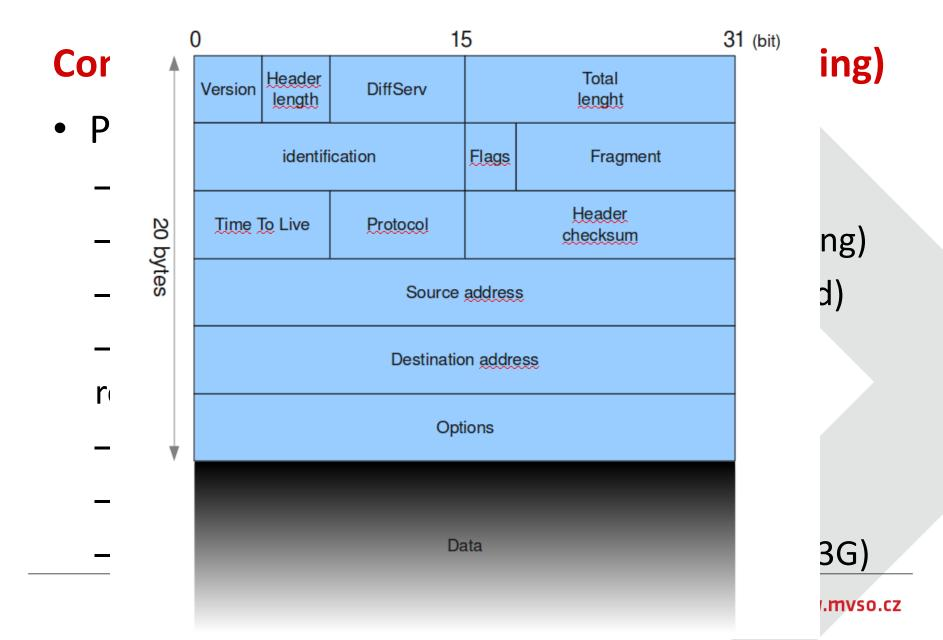
–Bandwidth is shared among users (the packet route is not known "a priori")



KNOWLEDGE FOR THE FUTURE 🍫 WWW.MVSO.CZ

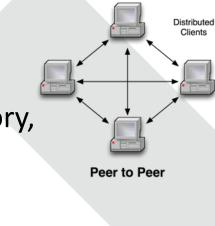
IP version 4 packet

MVŠO ≯ №



Computer Networks – classification (node conn.)

- Peer-to-peer (P2P)
 - all nodes are equal (no central coordination)
 - all computers can share their resources (memory, peripheries, files etc...)
 - common for data sharing/exchange
 - + more users --> overall available speed increases
 - - (i)legality authors rights, attacks ("infections", spams, viruses, Troys), terrorism
 - example BitTorrent, Napster (music), DC, Bitcoin...



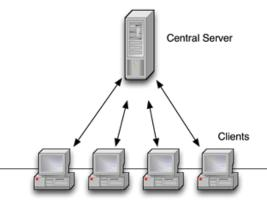
Computer Networks – classification (node conn.)

Client-server

 One (or more) computer (servers) is superior to another one (or more) computer (clients)

Server offers services to others "common" computers (workstations)

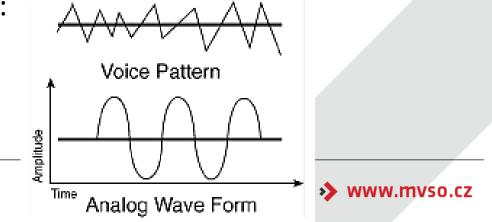
- example - file, email, print, WWW server etc.

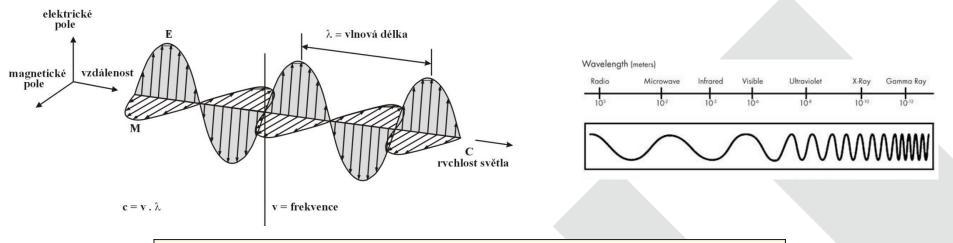


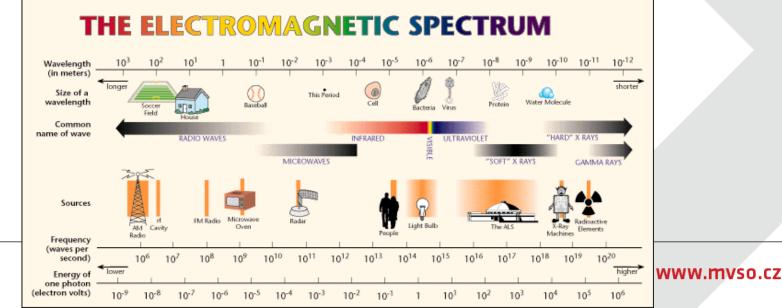
KNOWLEDGE FOR THE FUTURE 🍌 WWW.MVSO.CZ

Client / Server

- Analogue network
 - Works with analogue (continuous) signal
 - Amplitude and frequency
 - Example:
 - you speak to handset change in air pressure collected by a handset -- amplified and then converted into current, or voltage fluctuations: $\triangle \land \land \land \land \land \land$

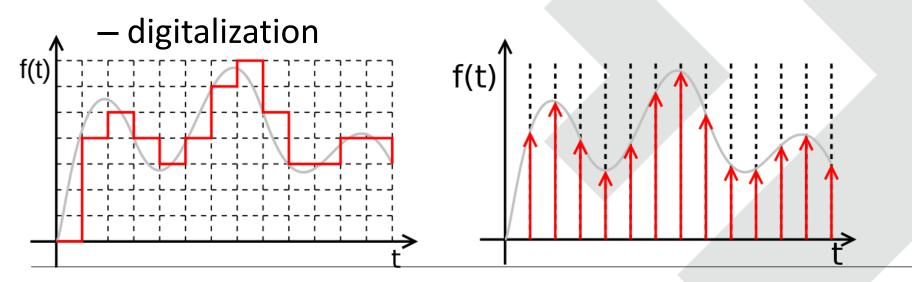






- Digital network
 - Works with digital (discrete) signal pulses (1/0)
 - All techniques valid with analogue signal
 (amplifying, filtering etc.) could be applied on digital
 - Analogue signal is chopped to form digital one
 - advantages ?

- Digital signal
 - sampling continuous-valued discrete-time signal
 - quantization (replaces each sample value by an approximation selected from a given discrete set)



| Feature | Analog Characteristics | Digital Characteristics |
|---------------------|--|--|
| Signal | Continuously variable, in both amplitude and frequency | Discrete signal, represented as either changes in voltage or changes in light levels |
| Traffic measurement | Hz (for example, a telephone channel is 4KHz) | Bits per second (for example, a T-1 line carries 1.544Mbps, and an E-1 line transports 2.048Mbps) |
| Bandwidth | Low bandwidth (4KHz), which means low data transmission rates (up to 33.6Kbps) because of limited channel bandwidth | High bandwidth that can support high- speed data and emerging applications that involve video and multimedia |

KNOWLEDGE FOR THE FUTURE 🍫 WWW.MVSO.CZ

| Feature | Analog Characteristics | Digital Characteristics |
|--------------------------|---|---|
| Network capacity | Low; one conversation per telephone channel | High; multiplexers enable multiple conversations to share a communications channel and hence to achieve greater transmission efficiencies |
| Network manageability | Poor; a lot of labor is needed for network maintenance and control because dumb analog devices do not provide management information streams that allow the device to be remotely managed | Good; smart devices produce alerts, alarms, traffic statistics, and performance measurements, and technicians at a network control center (NCC) or network operations center (NOC) can remotely monitor and manage the various network elements |
| Network capacity | Low; one conversation per telephone channel | High; multiplexers enable multiple conversations to share a communications channel and hence to achieve greater transmission efficiencies |

| Feature | Analog Characteristics | Digital Characteristics |
|-------------------|--|---|
| Power requirement | High because the signal contains a wide range of frequencies and amplitudes | Low because only two discrete signals—the one and the zero—need to be transmitted |
| Security | Poor; when you tap into an analog circuit, you hear the voice stream in its native form, and it is difficult to detect an intrusion | Good; encryption can be used |
| Error rates | High; 10 ^{−5} bits (that is, 1 in 100,000 bits) is guaranteed to have an error | Low; with twisted-pair, 10^{-7} (that, is 1 in 10 million bits per second) will have an error, with satellite, 10^{-9} (that is, 1 in 1 billion per second) will have an error, and with fiber, 10^{-11} (that is only 1 in 10 trillion bits per second) will have an error |

- PAN
- LAN (WLAN)
- MAN
- WAN

• others – HAN (Home), SAN (Storage), CAN (Campus), GAN (Global), RAN (radio) VPN, Ambient network

- PAN Personal area network
- Using devices such as mobile phone, PDA, laptop/notebook, tablet, smart watches, printers, video games consoles etc.
- Transfer via USB/FireWire, IrDA, Bluetooth
- Short distances (few meters up to 10 meters)

• PAN – Personal area network



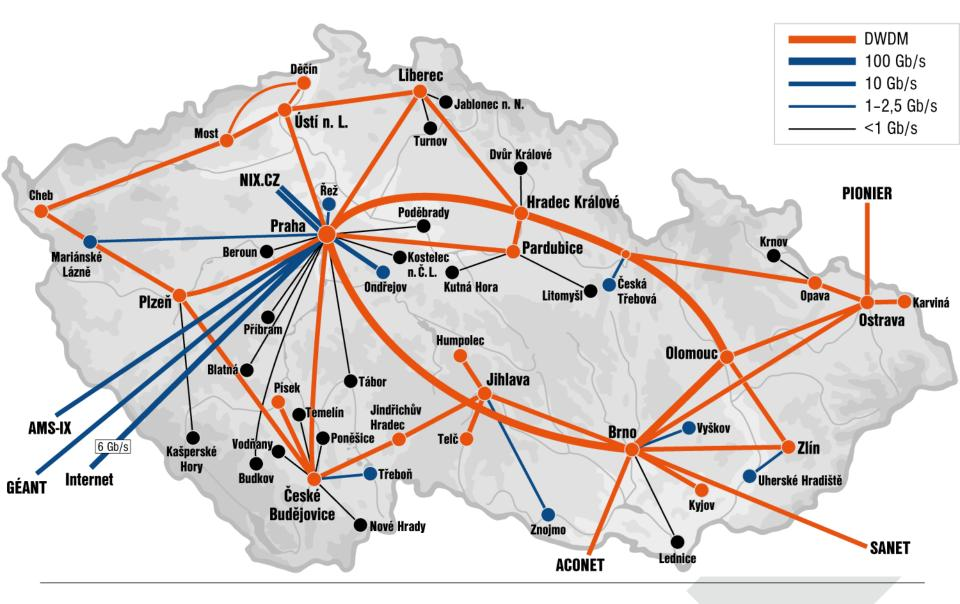
KNOWLEDGE FOR THE FUTURE 🍫 WWW.MVSO.CZ

- LAN Local area network
- smaller scale (room/building/block of buildings)
- own cabling and equipment (e.g. optical fiber, active network nodes,...)
- runs at 10 Mb/s to 10 Gb/s
- low error rate (wired networks)
- formerly for resources sharing
- example: MVSO + Tesco SW

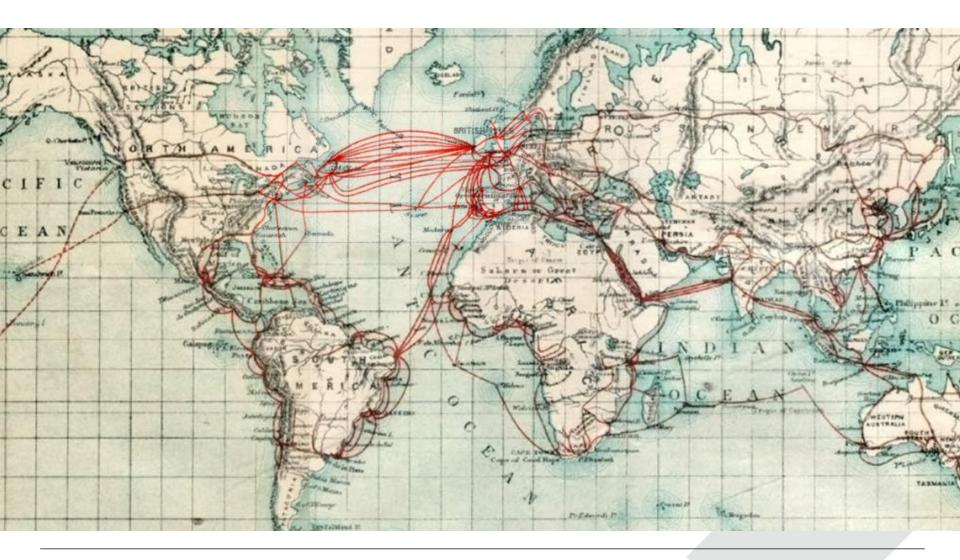
- MAN Metropolitan area network
- covering the whole city/town (or several blocks)
- operated by one institution (company or local authority), but...
- ... cabling and network equipment is rent/leased
- technically more LANs wirelessly connected
- example: DQDB up to 100 km (two nodes max 2km), up to 155 Mb/s

- WAN Wide area network
- broad area up to international scale
- leased cabling and infrastructure (optical fibres, microwave channels, satellites)
- great variety of bandwidth (65 kb/s to 100 Gb/s)
- formerly for remote access and communication among users
- WAN is being replaced by VPN

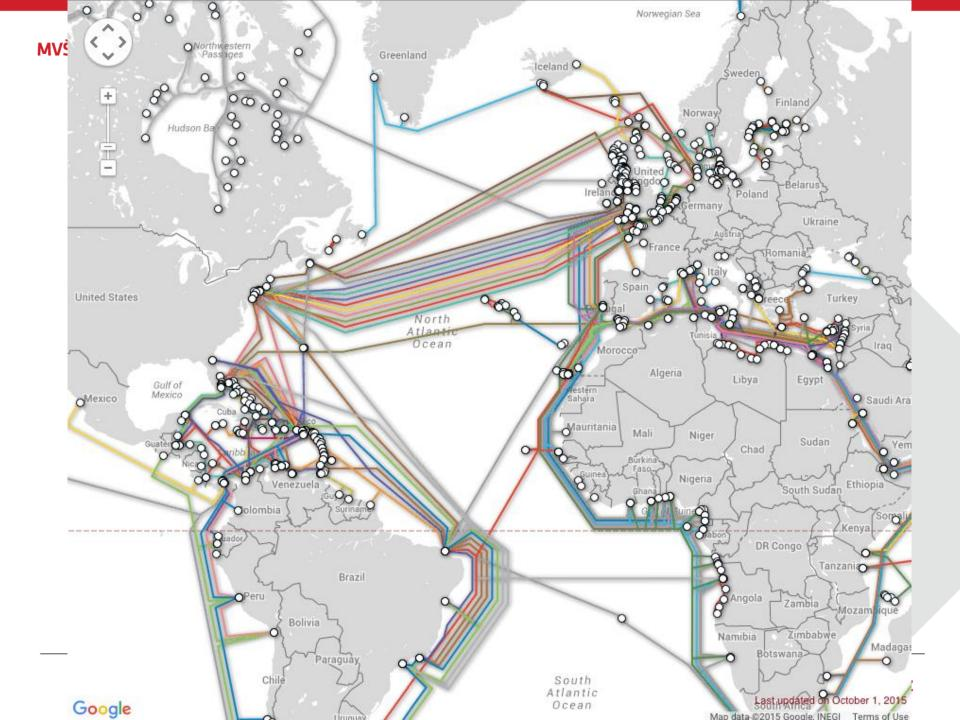
MVŠO 🍫 MORAVSKÁ VYSOKÁ ŠKOLA OLOMOUC



KNOWLEDGE FOR THE FUTURE 🔖 WWW.mvso.cz



KNOWLEDGE FOR THE FUTURE 🍫 WWW.MVSO.CZ



Computer Networks – classification (ownership)

• PDN – Public data network

 operated by a telecommunications administration, or a recognized private operating agency

• PN – Private network

uses private IP address space, "private" packets
 cannot be transmitted via public Internet

- VPN Virtual private network
 - connection to private computers via public network
 - establishes access to intranet (security issues)

Computer Networks – classification (others)

• Ambient network

– combination of PAN, LAN/WLAN and mobile networks

– concept of "not disconnected" communitation (joining networks) --- EU FP6

• Example:

Laptop \rightarrow (Bluetooth) \rightarrow Mobile \rightarrow (GPRS) \rightarrow mobile signal provider \rightarrow Internet

 $PDA \rightarrow (bluetooth) \rightarrow Laptop \rightarrow (WLAN) \rightarrow AP$

Computer Networks – classification (others)

• Ambient network

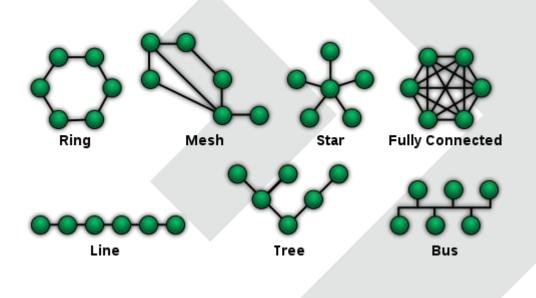
– combination of PAN, LAN/WLAN and mobile networks

- HAN Home area network
 communication among home digital devices
- SAN Storage area network

– connection to storage capacity of various devices,
 which appear like locally attached to the operating system

Computer Networks – topology

- Arrangement of various elements in computer network (mainly cabling and active components)
- Basic types:
 - Point-to-point
 - Bus network
 - Star network
 - Ring network
 - Tree network
 - Mesh network



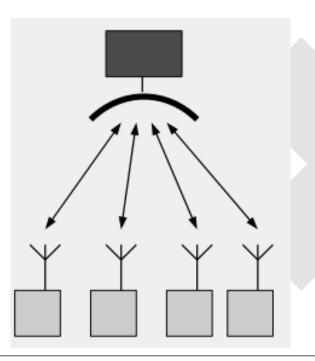
KNOWLEDGE FOR THE FUTURE 🍫 WWW.MVSO.CZ

Computer Networks – topology (Bus network)

- one transmitting medium
- data are sent in one direction (async.)
- if a single node is damaged all network transmission ceased
- every station receives all network traffic
- equal transmission priority
- + easy to connect, less cabling, small net
- - if something breaks, all net. collapse

Computer Networks – topology (Bus network)

- with one central station
- used for WLAN



KNOWLEDGE FOR THE FUTURE 📏 WWW.MVSO.CZ

Computer Networks – topology (Ring network)

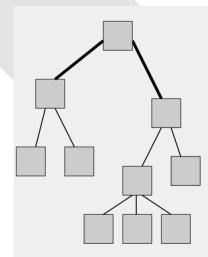
- every node (computer) is connected to another two (to form a circle)
- data have to pass through every single node between start/end node
- + easy-to-transmit, minimal delay time, no packets collision, highest bandwidth
- - if failure, then problem

Computer Networks – topology (Star network)

- most used network topology
- computers are connected to the central point (hub or switch)
- one link between central point and computer
- + if failure of one computer, it works;
 no packets collision, easy to expand
- - many cables, special hw (central p.)

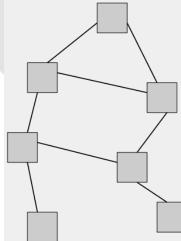
Computer Networks – topology (Tree network)

- combination of Bus and Star
- broad area networks
- in most cases B-tree types
- + scalable, point-to-point connection, easier fault identification and isolation
- many cables, hard to maintain, if backbone fails, the entire network falls



Computer Networks – topology (Mesh network)

- connection among nodes
- no central feature
- represented by a general graph
- shortest path bridging
- + scalable, lower sensitivity to failures, decentralized



• - ???

Computer Networks – classification



KNOWLEDGE FOR THE FUTURE 🍫 WWW.MVSO.CZ

MVŠO >> MORAVSKÁ VYSOKÁ ŠKOLA OLOMOUC

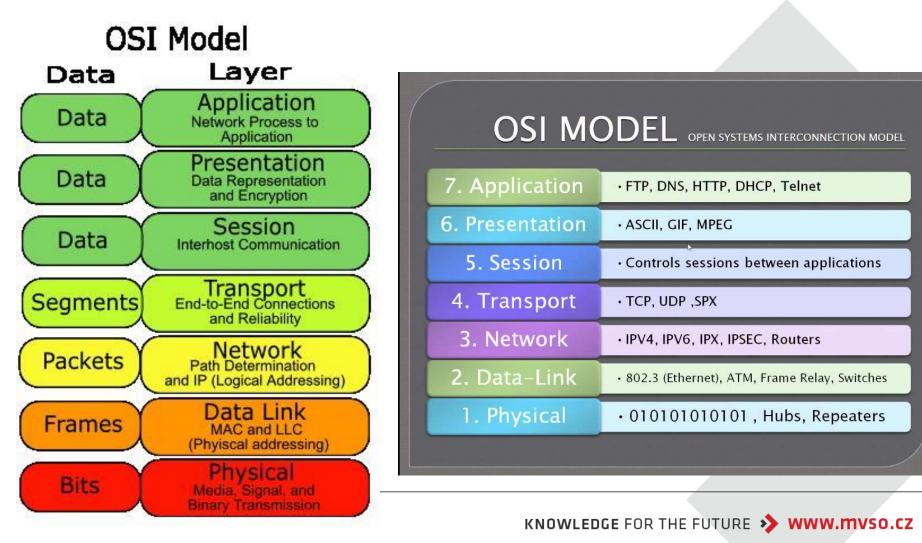
ISO/OSI model

KNOWLEDGE FOR THE FUTURE 🍫 WWW.MVSO.CZ

Computer Networks – former heterogeneity

- Experimental networks (ARPANET, CYCLADES, SNA from IBM, DNA from DEC)
- Need for mutual inter-connection
- Layer architecture (main ideas):
 - individual layer for different abstraction degree
 - each layer should provide exactly specified functions
 - interface should minimize data-flow
 - number of layers should be optimized

Computer Networks – ISO OSI model

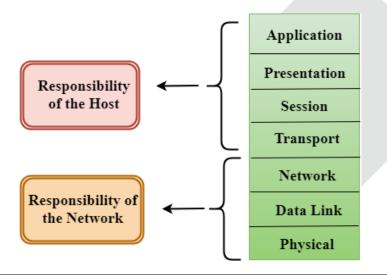


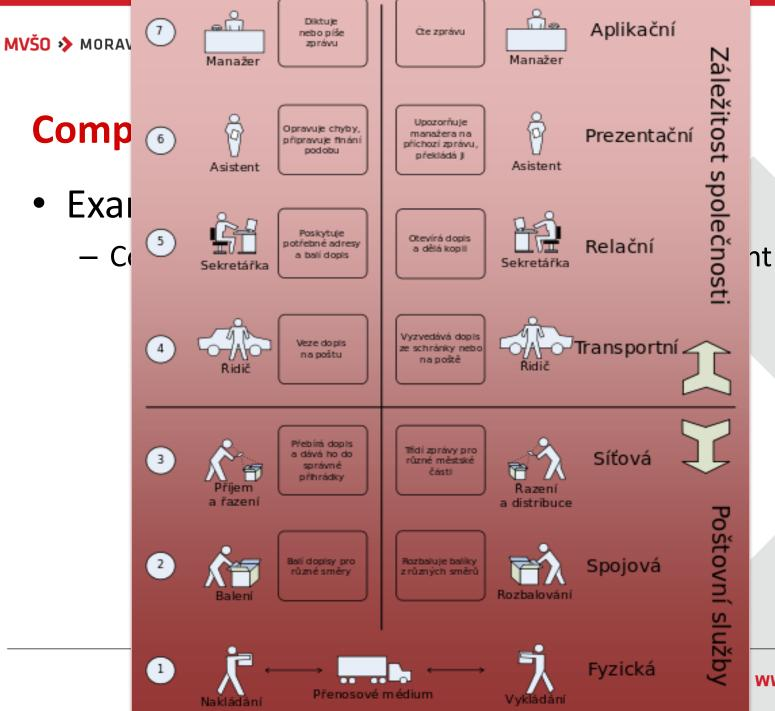
Computer Networks – ISO OSI

- Reference model OSI (Open Systems Interconnection)
 - Specified by ISO (International Organization for Standardization)
 - Needed for standardization of internet communication
 - ISO 7498 (y. 1984); ITU-T (X.200)
 - Layer-scheme describing the communication
 - Layers are independent and substitutable
 - Model objective = standards development
 - Implementation is not specified but principles
 - Main aim = decomposition of the communication

Computer Networks – ISO OSI

- Example:
 - Communication between companies' management
 - From UP to BOTTOM
 - Individual layers have communication "interface"

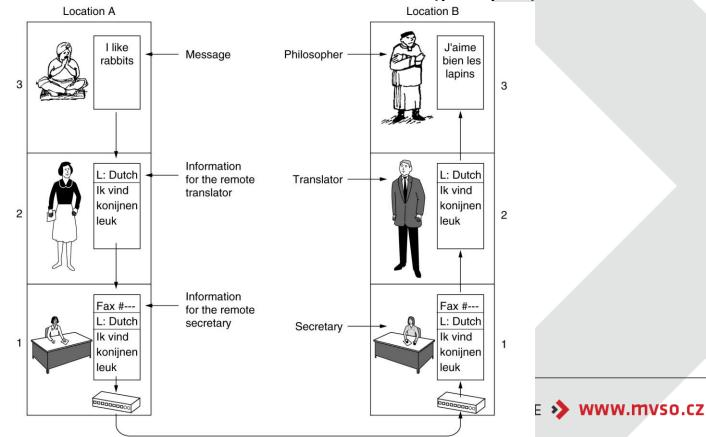




www.mvso.cz

Computer Networks – ISO OSI

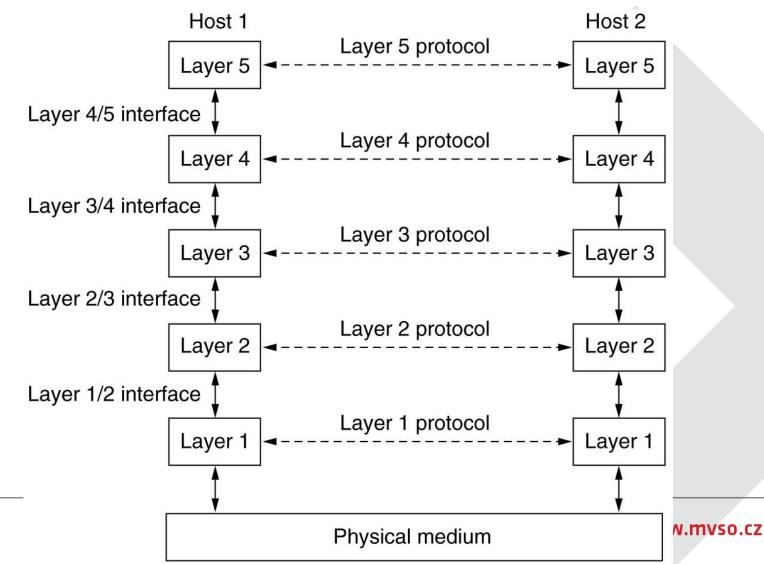
- Example (simplified):
 - Communication between two entities (people)



Computer Networks – ISO OSI

- Layer provides services to a higher-level layer
- Layer does not "bother" higher layer
- Data are sent in packets and in each layer is enriched with new information (formatting, addresses etc.)
- If any layer is not active = it is null/transparent layer
- No layer can be skipped
- Communication:
 - Vertically -> via interface
 - Horizontally -> via protocols

ISO OSI – Communication



ISO OSI – Entities

- Entities:
 - are active objects of a layer
 - set of entities = layer
 - communicate with other system entities
 - carry functions and offer services (and consume services from preceding layer)
 - function = providing specified service
 - interact directly only with neighbouring layers' entities

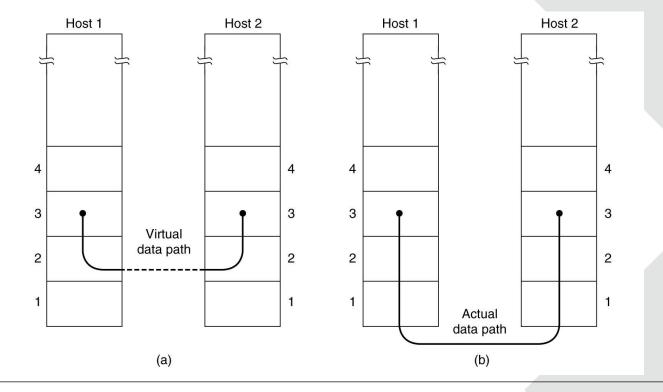
– example (at lower layers) – hardware devices (I/O ports)

ISO OSI – Protocols & Services

- Protocol:
 - set of rules for communication of entities in the same layer
- Service:
 - for higher-level layer; using lower-level layer
 - offered in Service Access Points (SAP) having their addresses
 - interaction:
 - request (request for lower-level layer service)
 - confirm (no comment)
 - indication (info for higher-level layer to cause some action)
 - response (user reaction/action-end to indication)

ISO OSI – Protocols & Services

- Protocol:
 - set of rules for communication of entities in the same layer



KNOWLEDGE FOR THE FUTURE 🍫 WWW.mvso.cz

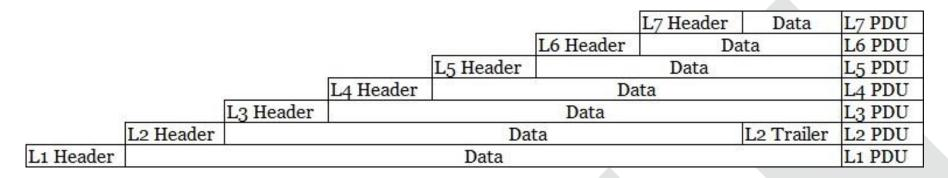
ISO OSI – Protocols & Services

- Protocol:
 - set of rules for communication of entities in the same layer
- Service:
 - for higher-level layer; using lower-level layer
 - offered in Service Access Points (SAP) having their addresses
 - interaction:
 - request (request for lower-level layer service)
 - confirm (no comment)
 - indication (info for higher-level layer to cause some action)
 - response (user reaction/action-end to indication)

ISO OSI – Services

- Services:
 - Connection-oriented services
 - connection transmission termination
 - connection is to be identified, both sides are communicating
 - example telephony (classic, ISDN) or virtual connections (ATM)
 - Connectionless services
 - data are sent as a packets with end-point addresses (more than 1)
 - multicast (group of end-points) or broadcast (anyone could get it)
 - packets are independent to each other
 - example link layer (LAN), IP protocol
 - Reliable (confirmation messages) or unreliable services

ISO OSI – Encapsulation



| | | 94 | Data | |
|-----------|----|-----|----------|-----------|
| | | TCP | Data | |
| | IP | TCP | TCP Data | |
| Data Link | IP | TCP | Data | Data Link |

KNOWLEDGE FOR THE FUTURE 🔖 WWW.mvso.cz

Computer Networks – Network architecture

• ISO OSI vs. Internet (TCP/IP)

| OSI Model | TCP/IP Model | Logical Protocols | |
|-----------------------------|-----------------------|---|--|
| Application Presentation | Application | / SCP 33 / IMAP PS RIPng | |
| Session | | Telnet/SSH FTP / SFTP SMTP / POI HTTP / HTT BGP BGP Systog NTP WINS WINS RIP / RIP2 / | |
| Transport | Transport Internet | TCP UDP | |
| Data Link Physical | Network Access | Ethernet Frame Relay SONET BDH PDH PDH CDMA GSM GSM | |

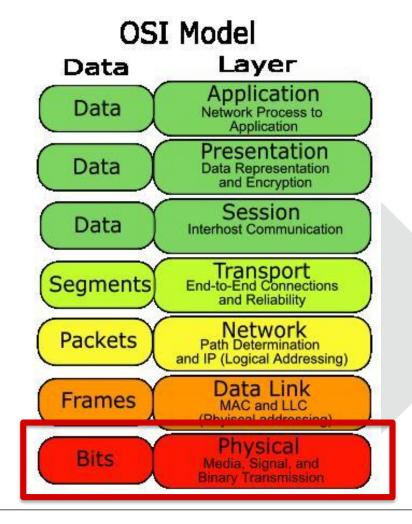
MVŠO >> MORAVSKÁ VYSOKÁ ŠKOLA OLOMOUC

Computer Networks

Vít PÁSZTO

KNOWLEDGE FOR THE FUTURE 🍫 WWW.mvso.cz

Network Layer



KNOWLEDGE FOR THE FUTURE 🍫 WWW.MVSO.CZ

- Guarantee physical tasks
 - transforms bits into physical signal (and vice versa)
- Ensures electrical properties of a network:

voltage, frequency, modulation, speed, timing, synchronization, coding etc.

- And also mechanichal properties of connectors: — shape, size and connectors
- Works with signal => via hardware
- All about physical elements in a network

- Activation, sustaining and deactivation physical connection for bits transmission
- Half or full duplex
- Services:
 - open/close physical connection
 - bits arranging into serial current
 - error messages for link layer
- example: RS232, V.35

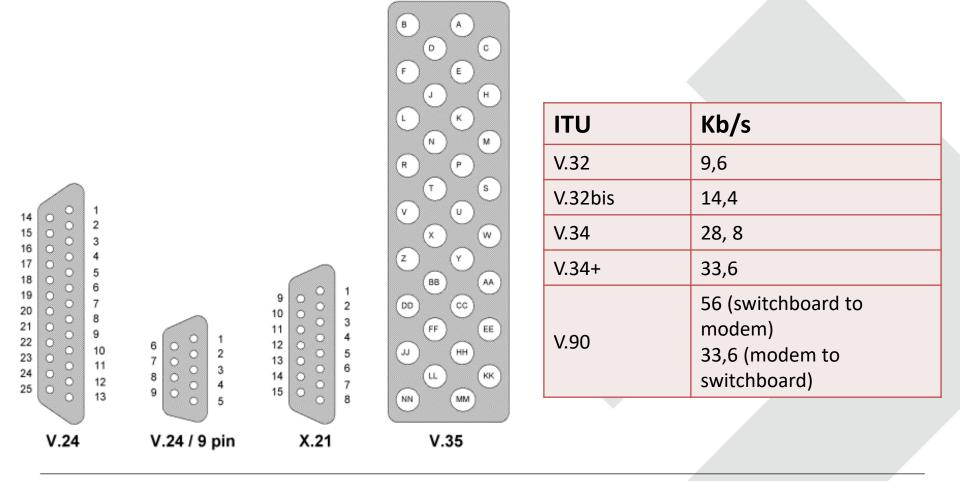
- What is it about?
 - modems
 - standards for communication
 - ISDN, DSL
 - cabels
 - transmission technologies (Bluetooth, IrDA etc.)
 - connectors
 - active nodes

- Modem (<u>http://goo.gl/SriaSc</u>) V.21, V.22, V.22bis, V.26bis, V.27ter, V.32, V.32bis, V.34, V.90, V.92, V.44
- Group of EIA standards RS-232, RS-485 and RS-422
- ISDN (Integrated Services Digital Network)
- DSL (Digital Subscriber Line) / ADSL





KNOWLEDGE FOR THE FUTURE 📏 WWW.mvso.cz





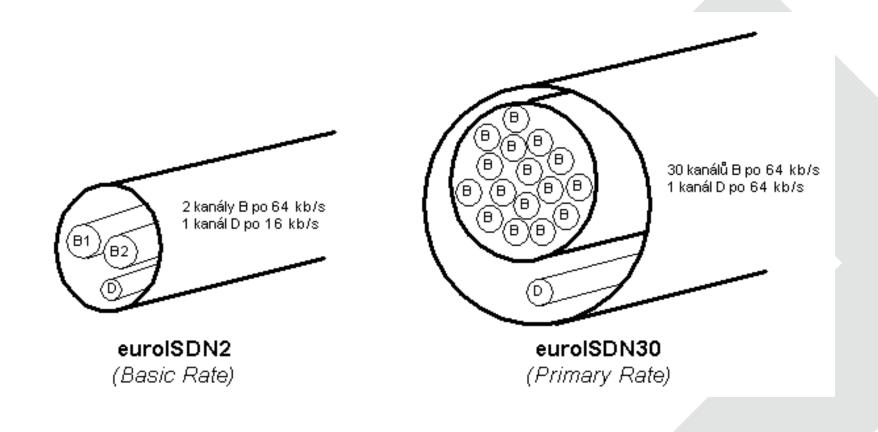
RS232 Pinout

Pin 1: Data Carrier Detect (DCD) Pin 2: Received Data (RXD) Pin 3: Transmit Data (TXD) Pin 4: Data Terminal Ready (DTR) Pin 5: Ground (GND)

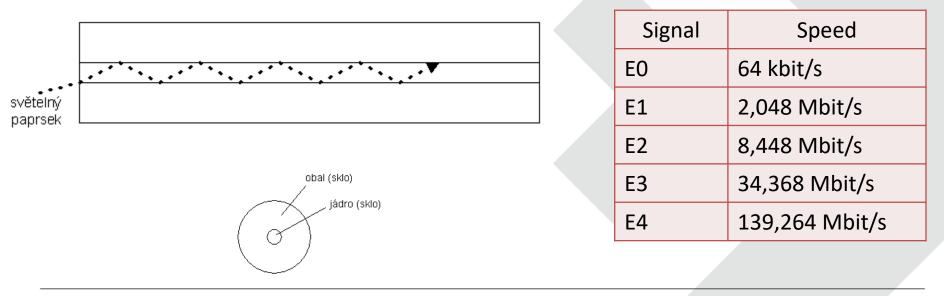


Pin 6: Data Set Ready (DSR) Pin 7: Request To Send (RTS) Pin 8: Clear To Send (CTS) Pin 9: Ring Indicator (RI)


KNOWLEDGE FOR THE FUTURE 🍫 WWW.mvso.cz

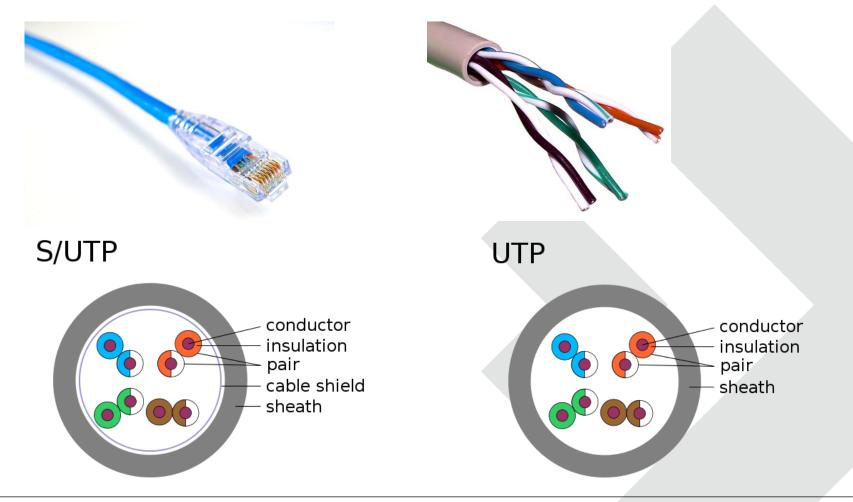


- T1, E1 (multiplex digital data transmission)
- SONET/SDH (Synchronous Digital Hierarchy) optical transmission
- 10Base2 (thin Ethernet) and 10Base-T (twisted pair cable)





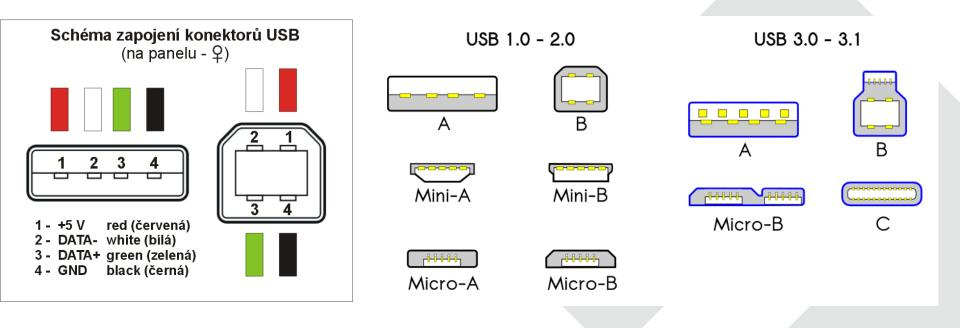




KNOWLEDGE FOR THE FUTURE 🍫 WWW.mvso.cz

| Pin | T568A Pair | T568B Pair | 1000BASE-T Signal ID | Wire | T568A Color | T568B Color | Pins on plug face (socket is reversed) |
|-----|------------|------------|----------------------|------|---------------------|---------------------|--|
| 1 | 3 | 2 | DA+ | tip | white/green stripe | white/orange stripe | |
| 2 | 3 | 2 | DA- | ring | green solid | orange solid | |
| 3 | 2 | 3 | DB+ | tip | white/orange stripe | white/green stripe | |
| 4 | 1 | 1 | DC+ | ring | 0 blue solid | 0 blue solid | 7 6 |
| 5 | 1 | 1 | DC- | tip | white/blue stripe | white/blue stripe | 5 4 2 |
| 6 | 2 | 3 | DB- | ring | orange solid | green solid | |
| 7 | 4 | 4 | DD+ | tip | white/brown stripe | white/brown stripe | |
| 8 | 4 | 4 | DD- | ring | on brown solid | on brown solid | |

- Bluetooth
- IEEE 802.11
- FireWire
- IrDA
- USB





USB camera Lumix, * mini USB, * type B, * female type A, * type A

| connectors | USB 1.0 | USB 2.0 | USB 2.0 | USB 3.0 | USB 3.1 | USB 3.2 | USB4 |
|------------|---|-------------------------------------|---------|--------------------------------------|---|---|---|
| | 1996 | 2001 | Revised | 2011 | 2014 | 2017 | 2019 |
| Data rate | 1.5 Mbit/s (<i>Low</i> Speed) | 480 Mbit/s (<i>High Speed</i>) | | 5 Gbit/s (<i>SuperSp</i> eed) | 10 Gbit/s (<i>SuperSp</i> eed+) | 20 Gbit/s (<i>SuperSp</i> eed+) | 40 Gbit/s (<i>SuperSp</i> eed+) |

KNOWLEDGE FOR THE FUTURE 🍫 WWW.mvso.cz

| Pin | Color | Signal | name | Description | | |
|---------|----------|----------------------------|----------------|--|--|--|
| PIII | COIOI | А | В | Description | | |
| Shell | N/A | Shield | | Metal housing | | |
| 1 | Red | VBUS | | Power | | |
| 2 | White | D- | | LISP 2.0 differential pair | | |
| 3 | Green | D+ | | USB 2.0 differential pair | | |
| 4 Black | | GND | | Ground for power return | | |
| 5 | Blue | StdA_SSRX StdB_SSTX | | SuperSpeed receiver | | |
| 6 | Yellow | StdA_SSRX StdB_SSTX + + | | differential pair | | |
| 7 | 7 N/A GI | | | Ground for signal return | | |
| 8 | Purple | StdA_SSTX- | StdB_SSR X– | SuperSpeed transmitter differential pair | | |





USB 3.0 host, VGA connector, DisplayPort connector, USB 2.0 host.

KNOWLEDGE FOR THE FUTURE 🍫 WWW.mvso.cz

- HDMI
- High-Definition Multi-media Interface
- uncopressed transmission (video and sound)



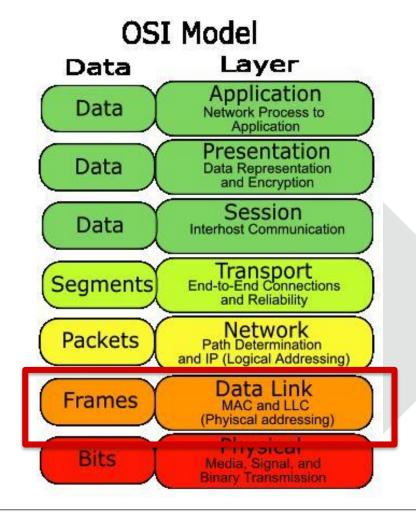
- Repeater:
 - signal correction (amplification), one input one output
 - if different cables = transceiver
- Hub:
 - signal is multiplied (multiport repeater)
 - collision detection
 - sending signal to all (no adressing)
 - has been replaced by switches (but it is "faster" than switch)

Physical layer - homework

• 3 slides presentation about one of the technologies here:

| 1-Wire | |
|--|--|
| ARINC 818 Avionics Digital Video Bus | LoRa |
| Bluetooth physical layer | Low-voltage differential signaling |
| CAN bus (controller area network) physical layer | Mobile Industry Processor Interface physical layer |
| DSL | Modulated ultrasound |
| EIA RS-232, EIA-422, EIA-423, RS-449, RS-485 | Optical Transport Network (OTN) |
| Etherloop | SMB |
| Ethernet physical layer Including 10BASE-T, 10BASE2, | SONET/SDH |
| 10BASE5, 100BASE-TX, 100BASE-FX, 100BASE-T, | SPI |
| 1000BASE-T, 1000BASE-SX and other varieties | T1 and other T-carrier links, and E1 and other E-carrier |
| G.hn/G.9960 physical layer | links |
| GSM Um air interface physical layer | Telephone network modems — V.92 |
| IEEE 802.15.4 physical layers | TransferJet physical layer |
| IEEE 1394 interface | USB physical layer |
| IRDA physical layer | Varieties of 802.11 Wi-Fi physical layers |
| ISDN | Visible light communication co-ordinated under IEEE |
| ITU Recommendations: see ITU-T | 802.15.7 |
| I ² C, I ² S | X10 |
| | |

Network Layer



- Differences:
 - Data link layer -> larger data-blocks transfer -> frames
 - Physical layer -> bit transfer

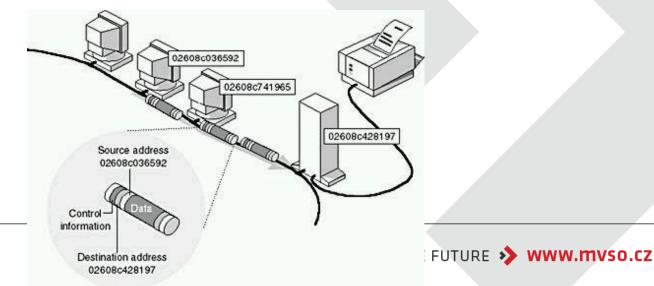
– Data link layer -> bits interpretation (distinguish what is info part – header – and what is the data itself payload)

- Physical layer -> does not recognize bits (just sending them)

- Main task:
 - packet preparation for transport
 - access control to medium
- Creates data frames and receives data from network layer
- Creates connection/interface between programme processes and physical devices (IN/OUT)
- When data goes through different types of network (LAN vs.
 WAN) -> data frame is modified and adjusted to a specific network (no change of content)

- Access control to a medium using several methods
- Source node (network device connected with transport medium) -> Network interface controller (NIC) -> using router to pass in between networks (e.g. LAN to WAN)
- Router unpacks a data frame (gets network adresss) -> makes routing decision -> pack a data into different data frame -> sends it to WAN

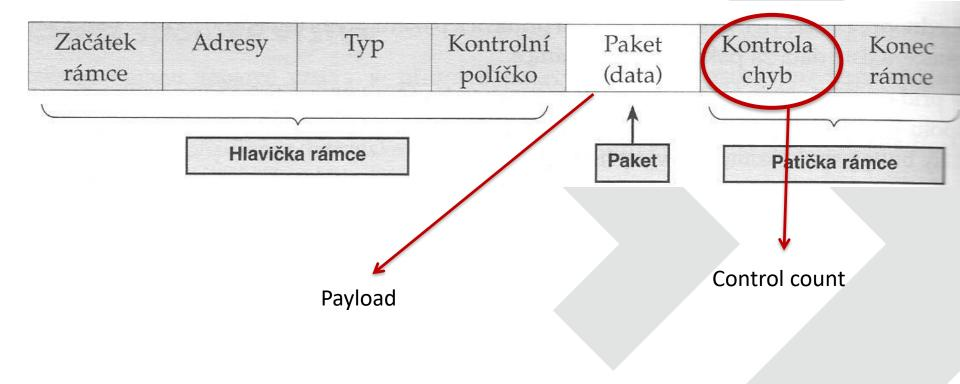
- Data-link layer adds a header and footer to a data:
 - Info about devices
 - Timing informaiton
 - Transmission errors
 - Which nodes will be communicating next time



Data-link layer – data frame

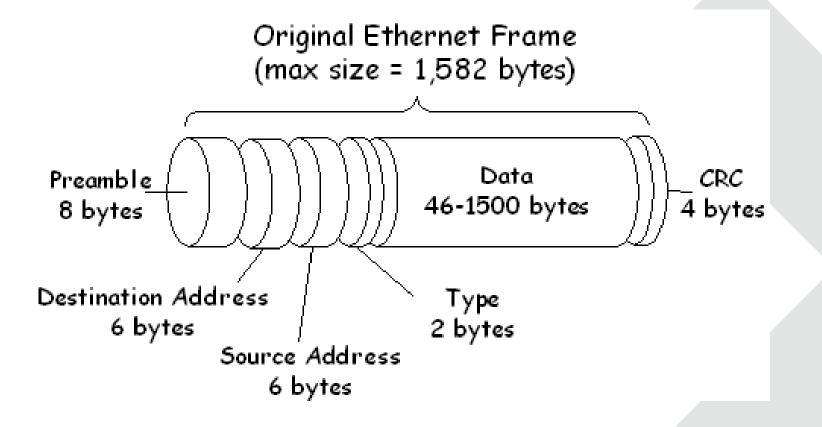
- Data are sent in 1/0 (bits)
- Destination device recognizes Start and End delimiter (special sample of 1/0)
- Data frame structure is changing with a network type
- Typical fields (excluding a data/payload):
 - Start and End
 - addresses (MAC)
 - data type in a frame
 - control field

Data-link layer – data frame



KNOWLEDGE FOR THE FUTURE 🔖 WWW.mvso.cz

Data-link layer – data frame



KNOWLEDGE FOR THE FUTURE **>** WWW.mvso.cz

Data frame – header

- Start flag
- Physical address (MAC) of destination device
 - Set by a manufacturer (1st three) + uniques address
- MAC is important within one LAN
- If data frame is transmitted out -> router -> reads IP a generates MAC of the opposite device
- After receiving a data frame, node reads MAC addresses and decides, if A) receives a data frame or B) discard a data frame

Data frame – header

- If A), data frame is unpacked, modified (using protocols) and passed to higher level layer (network layer)
- If a data frame is not addressed to a receiving node, it could be passed via broadcast to others
- This is typical for LANs -> MAC is in the form of FF:FF:FF:FF:FF:FF:FF

• Header also contains info about a data type

Data frame – footer

- Info about a data frame status:
 - if a data frame arrived with no change or errors
- Control field = FCS (Frame Check Sequence)
- Source node makes a logical count on sending data
- = CRC (Cyclic Redundancy Check), which is stored in FCS
- When data arrives, CRC is executed and is compared with FCS
- If a count does not match -> a frame is discarded

Data-link layer – Protocols

- Most typical Ethernet, PPP (Point-to-Point), ATM (Asynchronous Transfer Mode), HDLC etc.
- Every protocol is for specific network (e.g. Ethernet and IEEE 802 LAN; PPP and HDLC for WAN)
- Umbrella organizations ISO, IEEE, ANSI, ITU-T
- Protocols working on sw as well as on hw (network devices)
- More protocols = more methods of medium access control

Access control to shared medium

- Deterministic method
 - Every nodes has set an access time (on network)
 - Access is controlled and ruled = during transmission, no other node can transmit -> transmission link (network) might not be used effectively
 - e.g. Token Ring

Access control to shared medium

- •Non-deterministic method (stochastic method)
 - nodes are "competing/fighting" of transmission to shared medium (I have something to send, so I try)
 - In order not to overload a link -> CSMA (Carrier sense multiple access)
 - node is listening whether there is transmission -> waits or sends
 - but transmission collision/conflict in the same moment => collision and discard all data frames

CSMA/CD and CSMA/CA

- CSMA addition of CD (Collision Detection) and CA (Collision Avoidance)
- CSMA/CD:

Ethernet, collision detection; device is waiting, then sends a data frame. If collision, then resends

• CSMA/CA:

– WLAN, tries to avoid collision; node listens and if OK, sends an information that the node is about to transmit => avoids collision

- But there could be a collision of information message

Access control to non-shared medium

- There is no need to avoid collision (example PPP)
- Protocol decides to send a data in modes:
 - simplex
 - half-duplex
 - full-duplex (PC-PC, PC–switch, switch-switch)
- In case of full-duplex and UTP cabel (100 Mbps Ethernet) one is receiving, second is transmitting (both in the same moment)
- Before transmission "agreement" of what mode will be used

Ethernet

- Technology/protocol used on LANs
- Many types according to speed (10 Mbps 10 Gbps)
- Ethernet data frame is similar in all cases (differences are in the data placement system)
 Standard 802.2 and 802.3, method CSMA/CD -> frame has to contain source and destination address (MAC)
- On TCP/IP networks protocol Ethernet II

Ethernet

- Using IEEE 802.3 there are 4 Ethernet variants:
 - 10 Mbps Ethernet 10Base-T
 - 100 Mbps fast Ethernet
 - 1 Gbps gigabite Ethernet
 - 10 Gbps 10 gigabite Ethernet
- Values stands for maximal theoretical bandwidth
- Transfer medium optical or metallic fibres/cabels
- Many connectors for data transmission

- Radio and microwave frequency
- Used in open space (air transmission)
- Could be used by third-parties => security and encryption
- Advantages & Disadvantages
- Not so fast (max. hundreds of Mbps)
- 4 basic types:
 - 802.11 (WLAN)

- 802.16 (WiMAX)

- 802.15 (WPAN)

- GSM (using GPRS protocol)

- 802.11 (WLAN)
 - Wi-Fi, local networks, CSMA/CA
 - sends a frame -> waits for confirmation -> if does not come, sends a frame again
 - supports authenticity (verification of communicating sides), association with access-point and transmission security/encryption
- 802.15 (WPAN)
 - Wireless PAN, typically Bluetooth
 - Transmission range from 1 to 100 meters

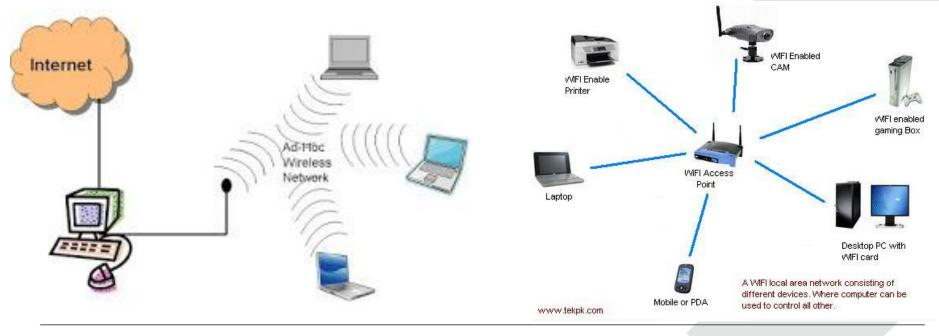
| NITIE 802.11 network PHY standards [hide] | | | | | | | | | |
|---|----------------------------------|---------------------------|----------------|---|---------------------------|---|---|------------------------------------|--|
| 802.11 protocol | Release date ^[6] ≑ | Fre- quency | Band- width | Stream data rate ^[7] | Allowable MIMO streams | Modulation + | Approximate range ^[citation needed] | | |
| protocor | | (GHz) 💠 | (MHz) 🗢 | (Mbit/s) ≑ | | | Indoor 💠 | Outdoor \$ | |
| 802.11-1997 | Jun 1997 | 2.4 | 22 | 1, 2 | N/A | DSSS, FHSS | 20 m (66 ft) | 100 m (330 ft) | |
| _ | Sep 1999 | 5 3.7 ^[A] | - 20 | 6, 9, 12, 18, 24, 36, 48, 54 | N/A | OFDM | 35 m (115 ft) | 120 m (390 ft) | |
| а | | | | | | | | 5,000 m (16,000 ft) ^[A] | |
| b | Sep 1999 | 2.4 | 22 | 1, 2, 5.5, 11 | N/A | DSSS | 35 m (115 ft) | 140 m (460 ft) | |
| g | Jun 2003 | 2.4 | 20 | 6, 9, 12, 18, 24, 36, 48, 54 | N/A | OFDM | 38 m (125 ft) | 140 m (460 ft) | |
| _ | Oct 2009 | 2.4/5 | 20 | Up to 288.8 ^[B] | 4 | | 70 m (230 ft) | 250 m (820 ft) ^[8] | |
| n | | 2.4/5 | 40 | Up to 600 ^[B] | 4 | | | | |
| | Dec 2013 | | 20 | Up to 346.8 ^[B] | | | | | |
| | | 5 | 40 | Up to 800 ^[B] | 8 | MIMO-OFDM | 35 m (115 ft) ^[9] | | |
| ac | | | 80 | Up to 1733.2 ^[B] | ° | 4 | 55 m (115 m); 2 | | |
| | | | 160 | Up to 3466.8 ^[B] | | | | | |
| | | 0.054-0.79 ^[C] | 6-8 | Up to 568.9 ^[10] | 4 | | | | |
| ad | Dec 2012 | 60 | 2,160 | Up to 6,757 ^[11] (6.7 Gbit/s) | N/A | OFDM, single carrier, low-power single carrier | 3.3 m (11 ft) ^[12] | | |
| ah | Dec 2016 | 0.9 | 1-16 | Up to 347 ^[13] | 4 | MIMO-OFDM | | | |
| aj | Est. Jul 2017 | 45/60 | | | | | | | |
| ах | Est. Dec 2018 | 2.4/5 | | Up to 10.53 Gbit/s | | MIMO-OFDM | | | |
| ay | Est. Nov 2019 | 60 | 8000 | Up to 20,000 (20 Gbit/s) ^[14] | 4 | OFDM, single carrier, | 10 m (33 ft) | 100 m (328 ft) | |
| az | Est. Mar 2021 | 60 | | | | | | | |
| | | | | | | | | | |

- 802.16 (WiMAX)
 - Worldwide Interoperability for Microwave Access
 - Broadband wireless internet access
 - Outdoor networks, supplement to Wi-Fi (which is more or less indoor)
 - Range up to 50 km

GSM (Global System for Mobile Communication)

- Digital transmission (voice call, SMS, MMS, ...)
- protocol GPRS
- Range up to hundreds km (depending on antennas type and height, terrain, etc.)

- Structure:
 - ad hoc networks (peer to peer)
 - access point (client-server type networks)



Wireless transmission – security issues

- Protection from "eavesdropping" or unauthorized use
- For user there's no need to be connected via wirebased devices (switch, HUB, router, ...)
- It is sufficient to be in WiFi range
- Protection possibillities:
 - MAC addresses filtering (list of permitted MACs)
 - transmission encryption

Wireless networks - encryption

• WEP (Wired Equivalent Privacy)

 from 1999, authenticity of workstations and transmission encryption, algorithm RC4 and security key of 40 or 104 bits + 24 bit initiation vector

– vulnerability of RC4 => is not safe anymore

• WPA (WiFi Protected Access)

 – substitution of WEP, in 2002, RC4 again but + 128 bit key and 48 bit initiation vector

- fundamental improvement via dynamic key (TKIP)
- hard to break through

Wireless networks - encryption

- WPA 2 (WiFi Protected Access 2)
 - in 2004
 - protocol CCMP (used for 802.11i)
 - AES encryption (Advanced Encryption Standard)
 - high security
 - needs higher computer performance => older devices could not work with WPA2